

CF Moto 450MT/IBEX

QUICK ASSEMBLY GUIDE | CRASH BARS

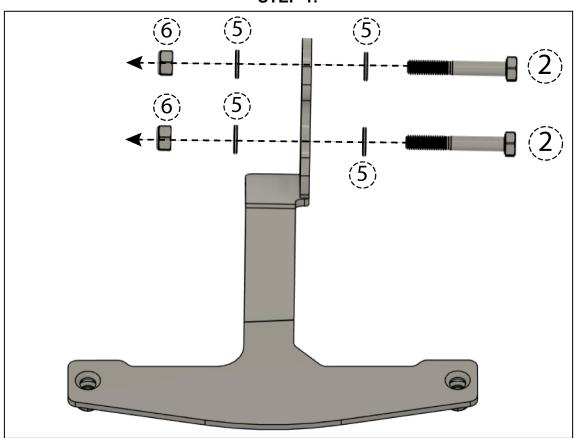
FOR FULL INSTALLATION INSTRUCTIONS, PLEASE WATCH THIS VIDEO.

Tools Required			
 □ 10mm Wrench/Spanner □ 13mm Wrench/Spanner □ Ratchet + Extension □ 5mm Allen Socket □ 6mm Allen Socket □ Blue Loctite (recommended) 			

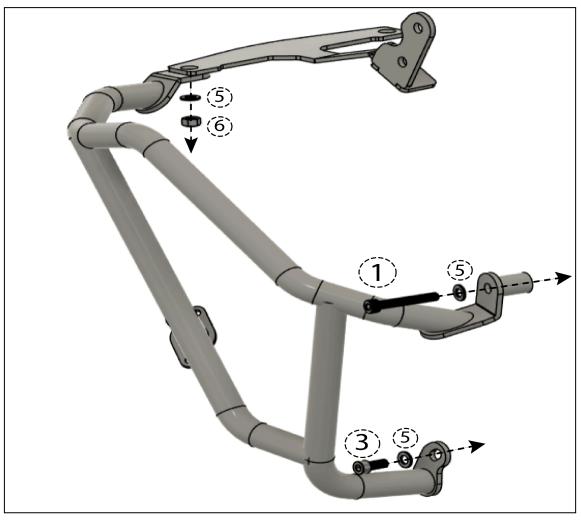
Number	QTY	Specifications	Torque (NM)
1	2	M8 x 55mm Allen Bolt	23
2	2	M8 x 50mm Hex Bolt	23
3	2	M8 x 20mm Allen Bolt	23
4	4	M6 x 20mm Allen Bolt	10
<u>5</u>	10	M8 Washer	-
<u>6</u>	4	M8 Nyloc Nut	-
7	8	M6 Washer	-
<u>8</u>	4	M6 Nyloc Nut	-

^{*} PLEASE REFER TO THE OWNER'S (OR SERVICE) MANUAL FOR OEM TORQUE SPECIFICATIONS.*

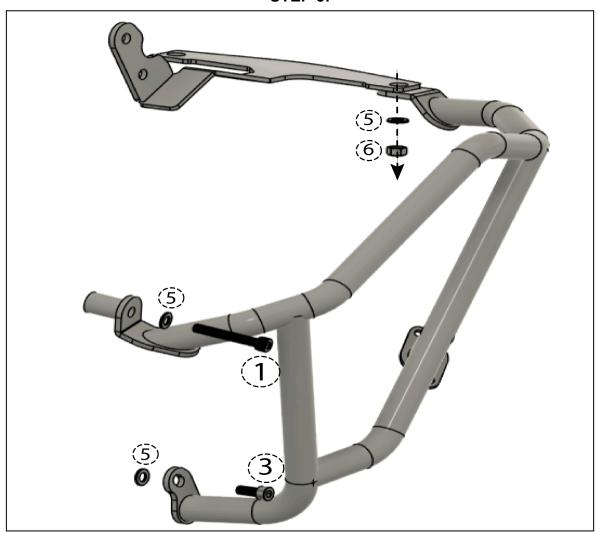
STEP 1:



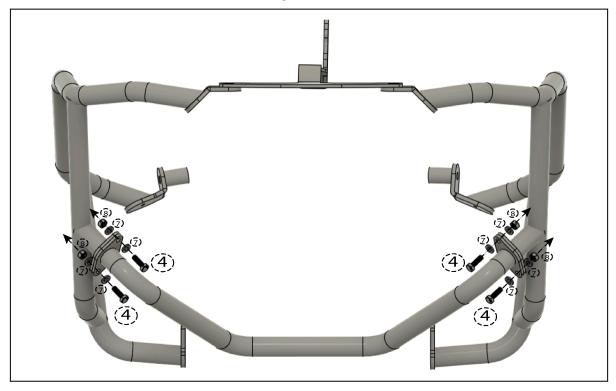
STEP 2:



STEP 3:



STEP 4:



^{*} PLEASE REFER TO THE OWNER'S (OR SERVICE) MANUAL FOR \mathbf{OEM} TORQUE SPECIFICATIONS.*