

CF Moto 450MT/IBEX

QUICK ASSEMBLY GUIDE | REAR RACK COMBO

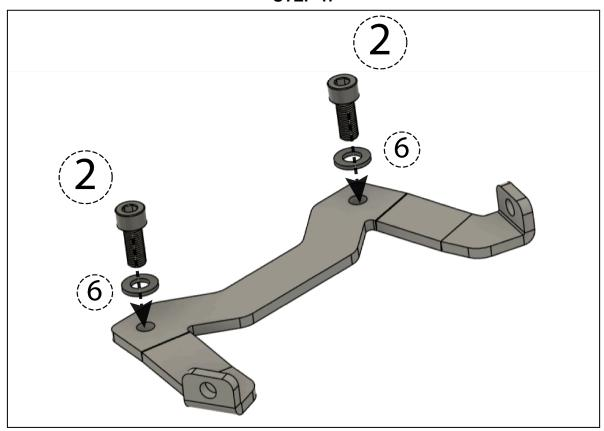
FOR FULL INSTALLATION INSTRUCTIONS, PLEASE WATCH THIS VIDEO.

Tools Required	
 □ 13mm Wrench/Spanner □ Ratchet + Extension □ 5mm Allen Socket □ 6mm Allen Socket □ Blue Loctite (recommended) 	

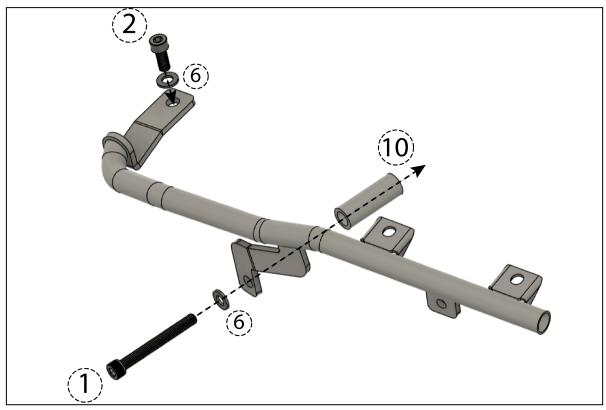
Number	QTY	Specifications	Torque (NM)
1	2	M8 x 65mm Allen Bolt	23
2	4	M8 x 20mm Allen Bolt	23
<u>3</u>	4	M8 x 20mm Tapered Allen Bolt	23
4	2	M6 x 25mm Allen Bolt	10
<u>6</u>	10	M8 Washer	-
7	4	M8 Nyloc Nut	-
<u>8</u>	4	M6 Washer	-
9	2	M6 Nyloc Nut	-
<u>10</u>	2	50mm Spacer	-

^{*} PLEASE REFER TO THE OWNER'S (OR SERVICE) MANUAL FOR OEM TORQUE SPECIFICATIONS.*

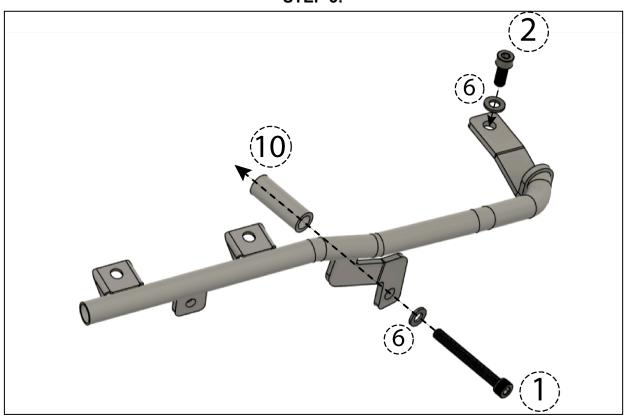
STEP 1:



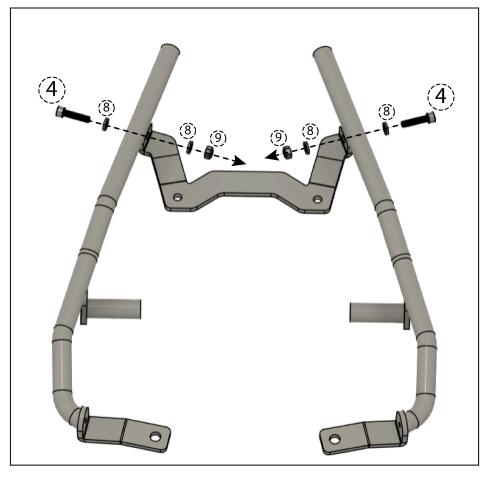
STEP 2:



STEP 3:



STEP 4:



STEP 5:

